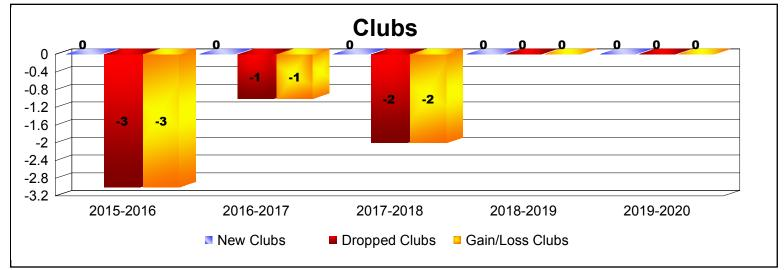
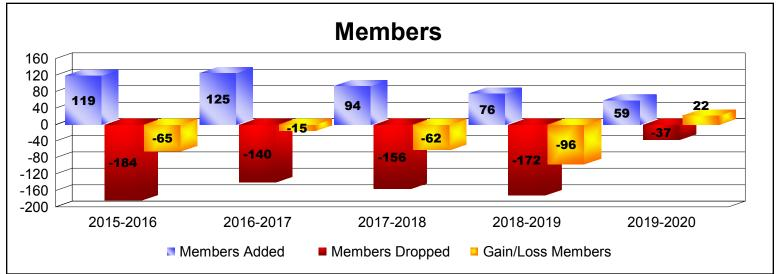
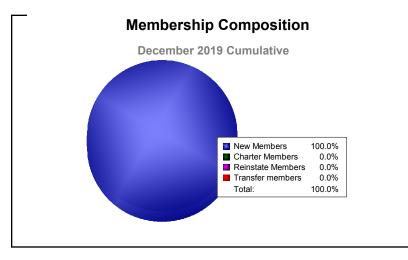
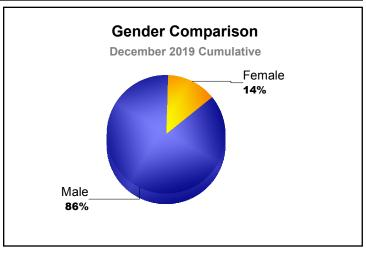
District 110AN As of December 2019 Cumulative

Year	New Clubs	Dropped Clubs	Gain/ Loss Clubs	New Members	Charter Members	Reinstate Members	Transfer Members	Total Member Added	Total Members Dropped	Gain/ Loss Members
2015-2016	0	-3	-3	107	0	7	5	119	-184	-65
2016-2017	0	-1	-1	102	1	6	16	125	-140	-15
2017-2018	0	-2	-2	72	1	18	3	94	-156	-62
2018-2019	0	0	0	61	0	11	4	76	-172	-96
2019-2020	0	0	0	59	0	0	0	59	-37	22
Average	0	-1	-1	80	0	8	6	95	-138	-43









MBR0065 Page 1 of 1 1/6/2020 4:32:35AM